

DISCLAIMER

- The information contained herein is intended to represent the Company's operating and financial position at a given point in time and may also contain forward looking information which only reflects expectations based on the prevailing geo-political, economic and non-controllable factors. Such information has been obtained from sources believed to be most reliable and the means in analyzing and preparation of such information for disclosure are based on approved practices and principles in the investment industry. The views are based on assumptions subject to various risks and uncertainties and no assurance is made as to whether such future events will occur, that projections will be achieved, or that the assumptions here-in are correct. Consequently, no assurance is made as to the accuracy or completeness of information presented in this document.
- This document should not be construed as an investment guide or as an offer or solicitation of an offer to buy or sell equity shares or other securities issued by the Company.









2 Situation of THAILAND

Opportunity Day 1Q-2025 3 Operating Highlights & Financial Results

4 Progress on Rehabilitation Plan

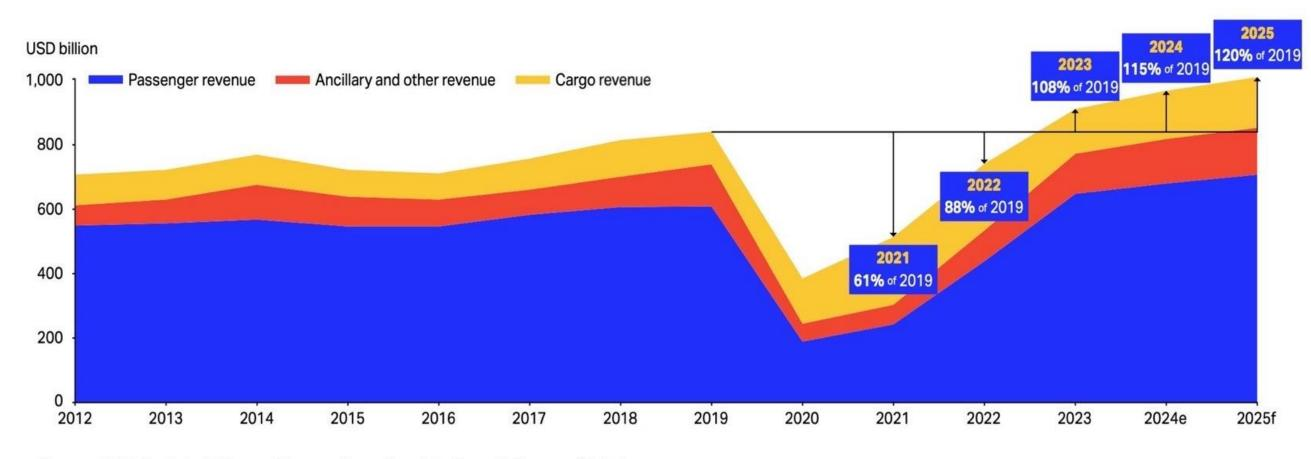
5 Activities

6 Q & A



Global Airlines Revenue: IATA







Source: IATA Sustainability and Economics using data from Airfinance Global

- Total airlines revenue in 2024 is estimated to be 115% of pre-pandemic level.
- In 2025, total industry revenue is forecast to reach USD 1,007 billion (4.4% YoY)

This would be the first time in history that revenue will exceed the psychologically important threshold of USD 1 trillion.

Airlines industry revenue to reach USD 965 billion

the airline industry's revenue is estimated to reach USD 965 billion in 2024, marking a 6.2% YoY growth

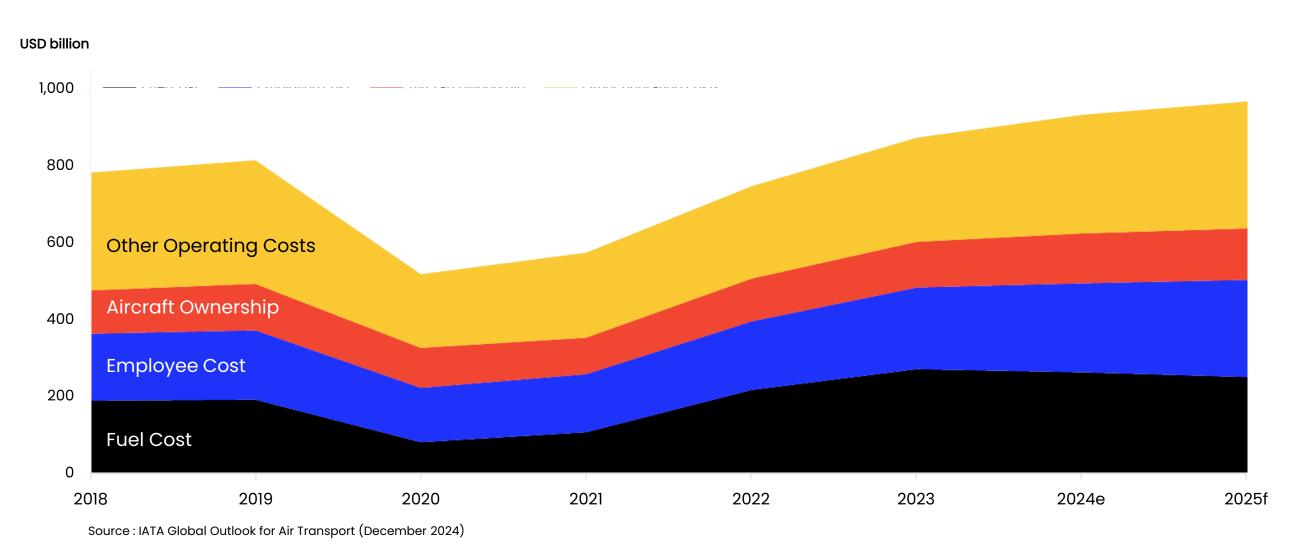
Cargo traffic is reported to grow by 11.8% YoY

In 2024, supported by Asian e-commerce demand and stable yields, 35% above pre-pandemic levels.



Global Airlines COST: IATA







- Total Airlines expenses in 2024 are estimated to be 114% of pre-pandemic level.
- Jet fuel typically constitutes the largest operational cost for airlines, around 29% of total industry costs in 2024.
- Aircraft Ownership includes aircraft leasing costs which have risen sharply

due to supply constraints and delivery delays for new aircraft.

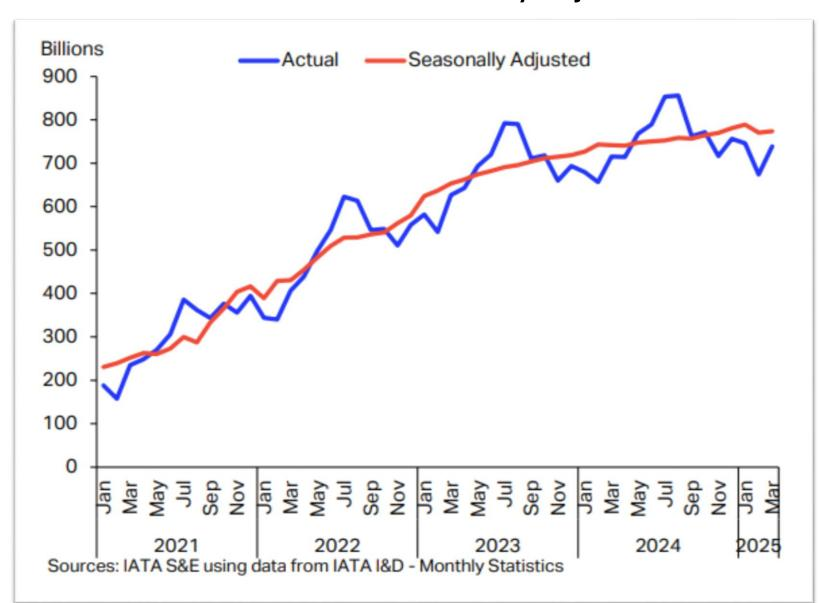
• In 2025 total industry expenses are forecasted to **reach 940 USD billion** (4.0% YoY), **118%** of pre-COVID level.



Air Passenger Market Analysis: IATA

CALL

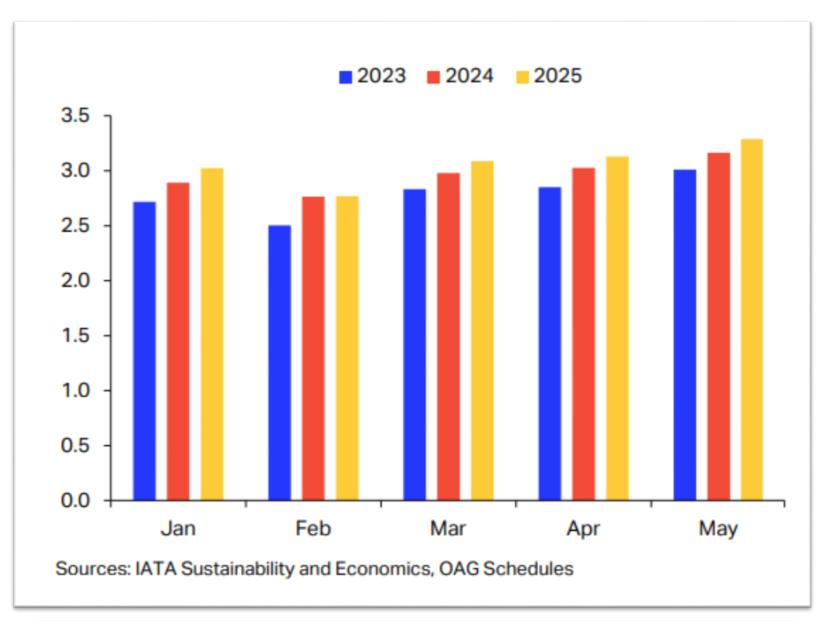
Global RPK, Actual and Seasonally Adjusted, Billion



Global air passenger traffic posted tepid growth in March, with

- ❖ Industry-wide RPK rising 3.3% YoY to 738.8 billion.
- After adjusting for seasonal effects, global RPK rose just 0.4% month-overmonth, after a 2.3% contraction in February.
- ❖ The supply side expanded relatively more, surging 5.3% in available seat capacity. This imbalance pushed the industry's average PLF down to 80.7%.

Industry-wide scheduled flights, millions



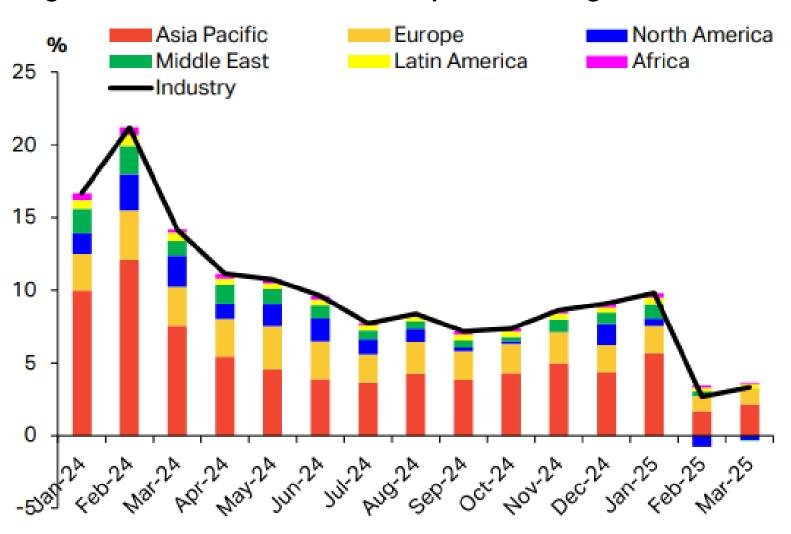
Looking forward, despite ongoing global uncertainties, aviation activity worldwide will continue to expand, surpassing levels seen in the same period last year

- ❖ In March and April, the number of scheduled passenger flights rose by around 3.5% YoY, compared to the corresponding months in 2024.
- ❖ This upward trend is expected to hold steady into May, with current schedules indicating a 3.9% increase from May 2024.

Airline Industry: IATA & AAPA



Regional contribution to industry-wide RPK growth, YoY%



Sources: IATA S&E using data from IATA I&D - Monthly Statistics

Asia-Pacific airlines showed some resilience

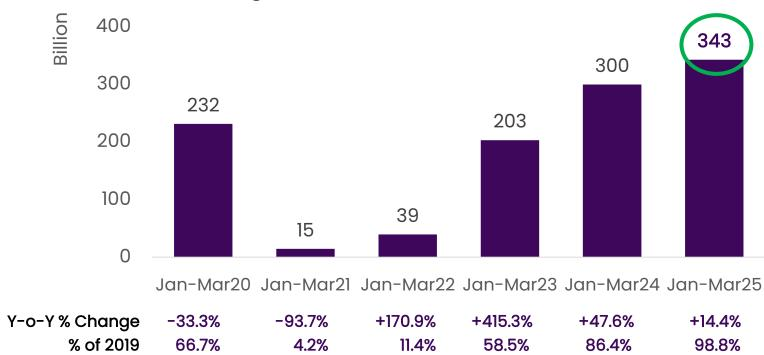
❖ Passenger traffic rising 6.3% in March. Although this growth is less than half the rate seen in 2024, it was still the highest among all regions, followed by Latin American airlines who registered a 6.2% YoY growth during the same period. European and African airlines also recorded growth rates above global average, at 4.4% and 4.1%, respectively.

Regions with Decreased Growth: North America

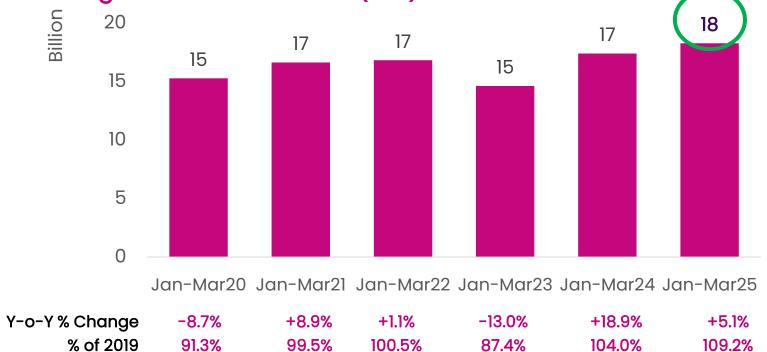
- North America: Continued negative trend (-1.1% in March after -3.5% in February), weighing on global performance.
- ❖ Middle East: First year-over-year contraction in four years (-0.7%), likely impacted by the longer duration of Ramadan compared to the previous year.

Asia Pacific Airlines

Revenue Passenger Kilometres (RPK)



Freight Tonne Kilometres (FTK)







1 World Aviation

2 Situation of THAILAND

Opportunity Day 1Q-2025 3 Operating Highlights & Financial Results

4 Progress on Rehabilitation Plan

5 Activities

6 Q & A



Situation of THAILAND





International Tourist Arrivals To Thailand

Period: 01/01/2025 - 11/05/2025

-1 % (YoY)

12,948,032

Number of Tourist Arrivals

98.96 % Compared to 2024

12.95M 0.14M 13.08M

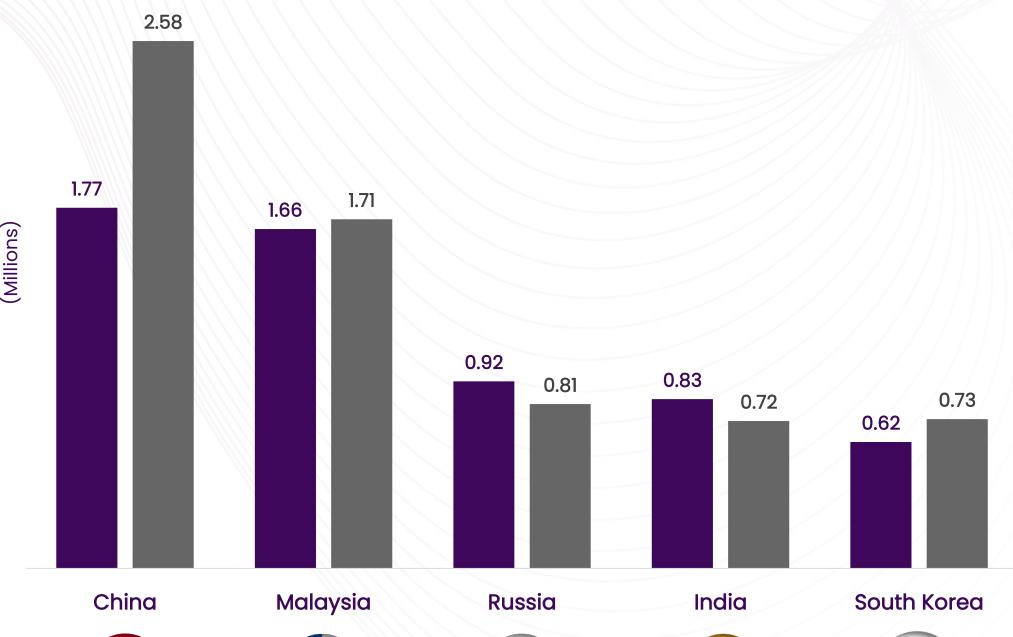
Top 5 Number of Tourist Arrivals

Period: 01 - 11 May

2025

2024

Period: 01/01/2024 - 11/05/2025 Number of Tourist Arrivals

















1 World Aviation

2 Situation of THAILAND

Opportunity Day 1Q-2025

Operating Highlights & Financial Results

4 Progress on Rehabilitation Plan

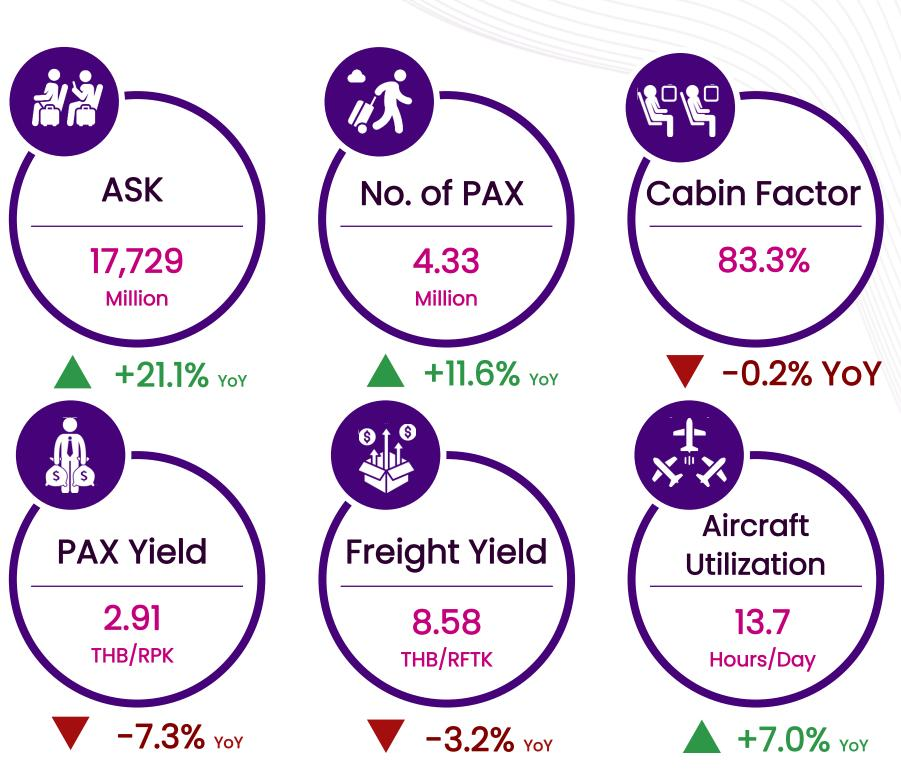
5 Activities

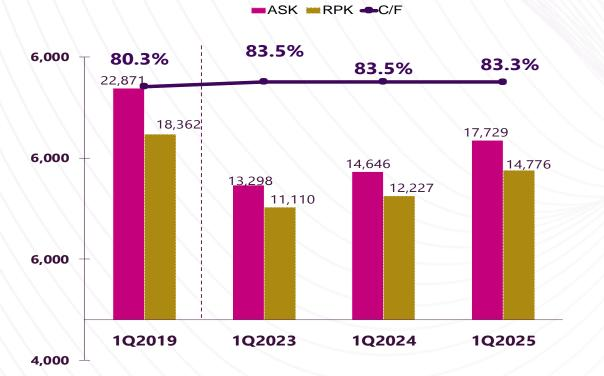
6 Q & A



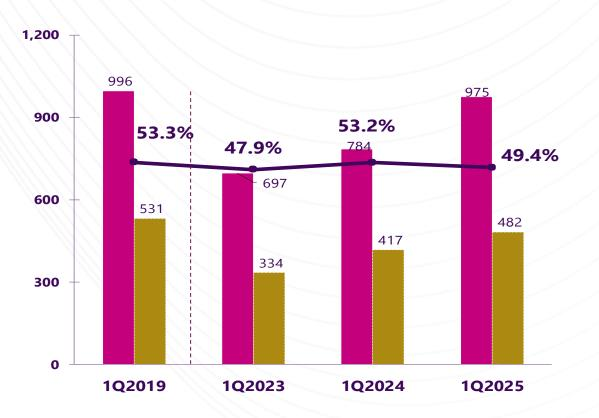


1Q'2025 Key Operating Statistics





Cabin Factor



■ ADTK ■ RFTK ◆ F/F

Freight Factor



11



Financial Results



THAI and its subsidiaries

MTHB

Total Revenue

Exclude one-time items

Operating Profit

Exclude one-time items

Operating Profit Margin*

EBITDA

After Aircraft Lease Payment

Net Cash flow

Cash & Cash equivalents

Net Profit

Shareholders'

Equity


-	1Q2025	1Q2024	%
	51,625 MTHB	45,955 MTHB	Increase +12.3%
1	13,661 MTHB	11,075 MTHB	Increase
	19.72	14.07	+5.6 ppt.
	12,728 MTHB	13,831 MTHB	Decrease > 8.0%
3	92,526 MTHB	52,735 MTHB	+75.5% \Rightarrow
1	9,839 MTHB	2,423 MTHB	+306.1% 🛜
	55,439	45,589	Increase +21.6%



1Q'2025: Operating profit movement

Opportunity Day

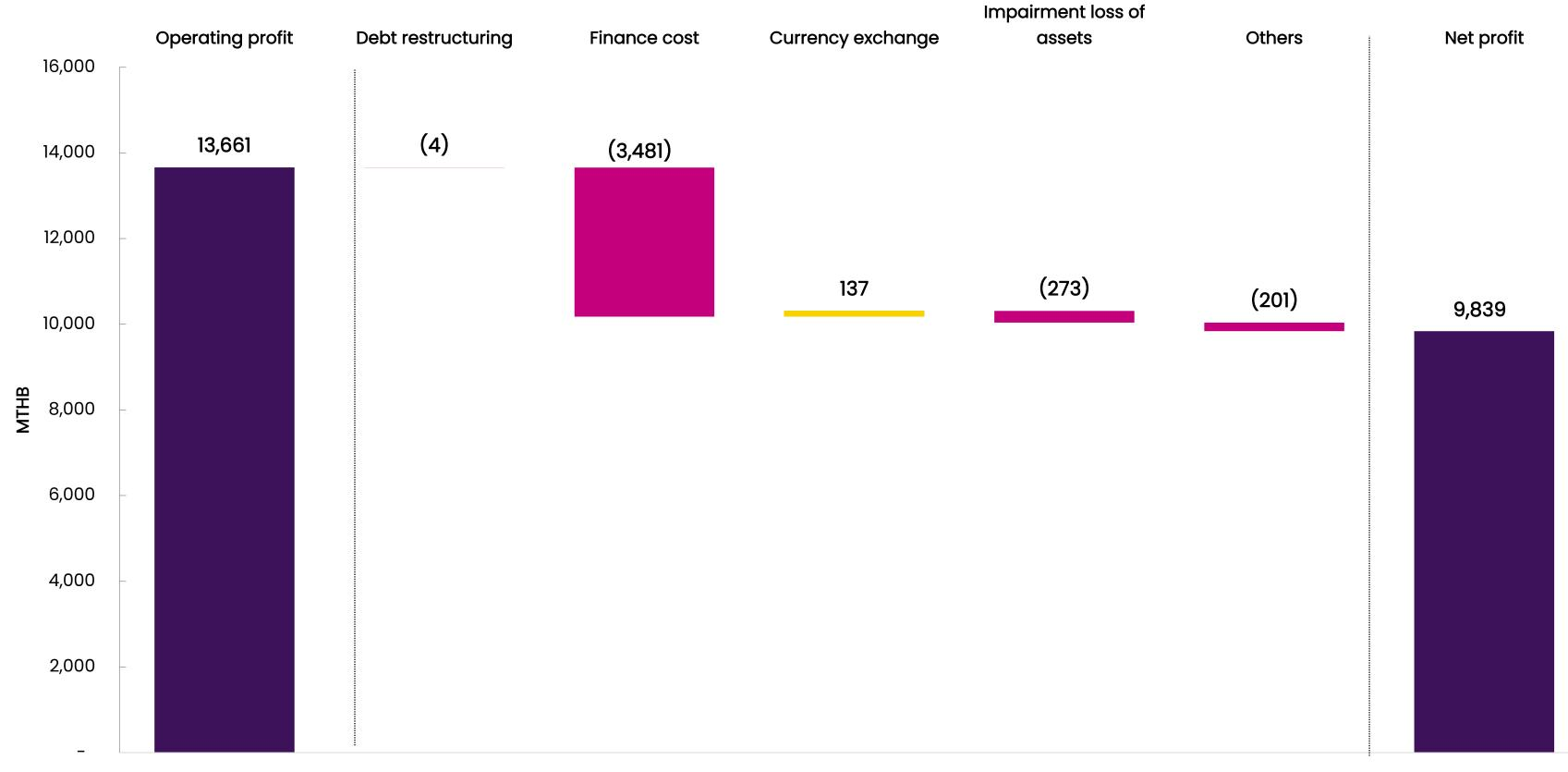




1Q'2025: Operating to Net Profit

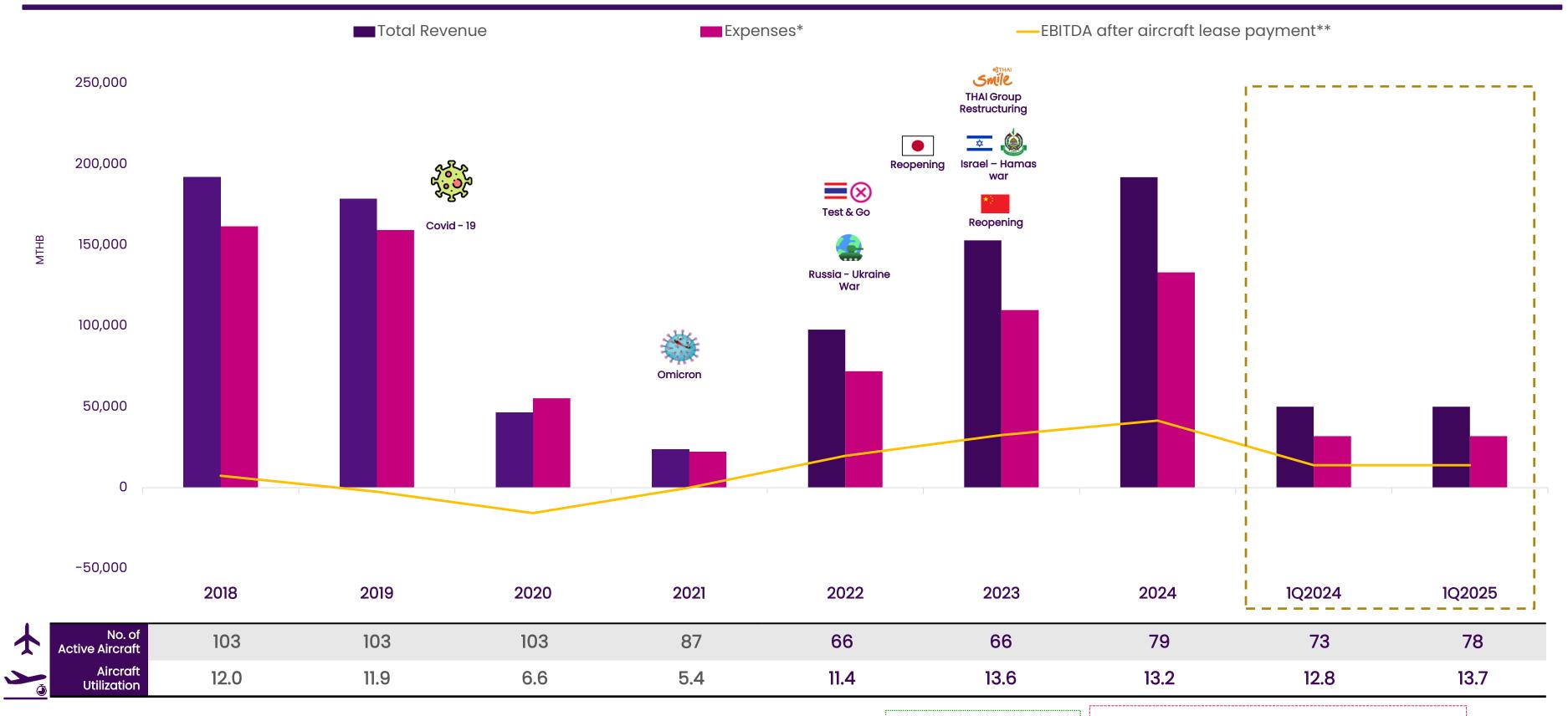


Consolidated



EBITDA less cash payments for aircraft lease liabilities





^{*} Expenses exclude Depreciation, Operating Lease (OL), Pay-by-the-Hour (PBH), Impairment and Foreign exchange. ** Include Operating lease (OL), Financial lease (FL) and Pay-by-the-Hour (PBH)

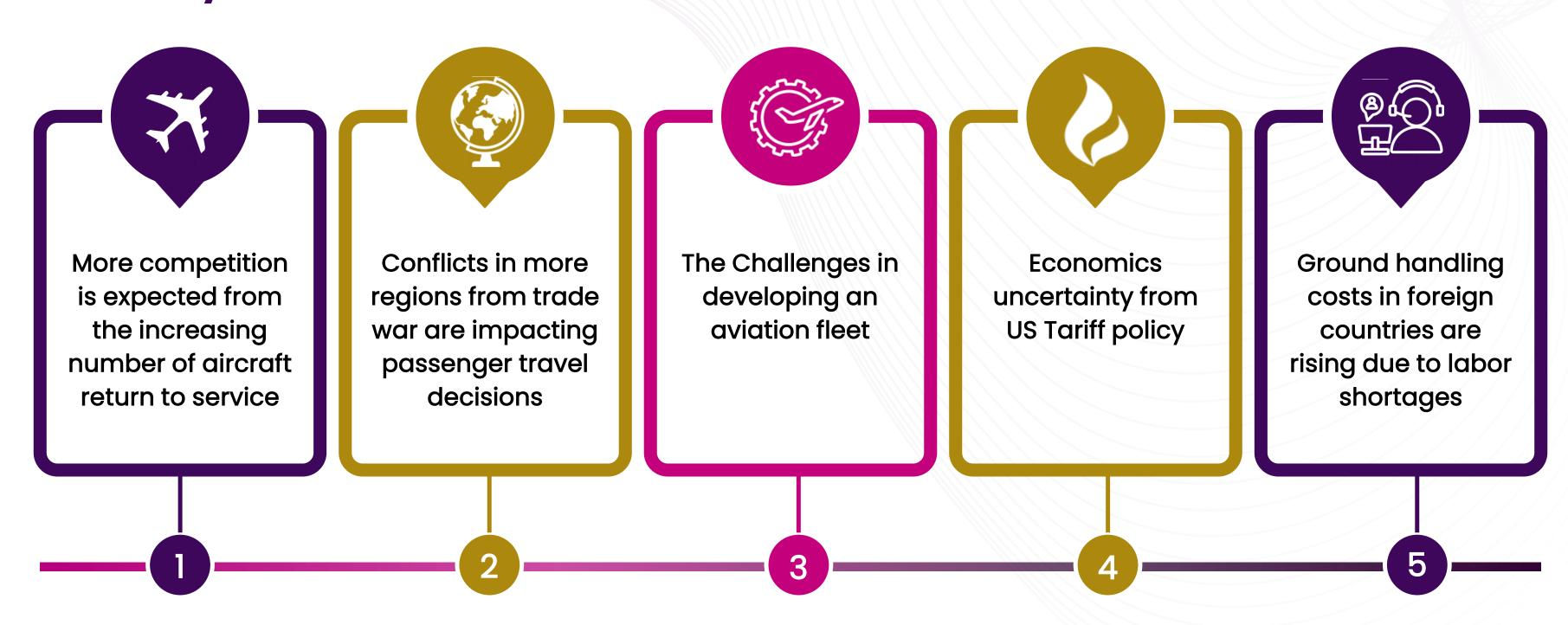
CF AVG Jan-Dec'24 = 78.8%

CF AVG Jan-Mar'25 = 83.3%

Apr'24 - Mar'25 (12 months) EBITDA less aircraft lease payment : 40,308 MTHB



Challenges and Risks Facing the Aviation Industry in 2025





16

THAI Airways Operating Fleet Plan (As of April 30, 2025*)



							Plan
Fleet 2025 (Unit: Aircraft)		Y2024		Y202	5		Y2026
			1Q25	2Q25	3Q25	4Q25	
A320-200	S WHITE AND A SHARE AND A SHAR	20					
A321 NEO	CONCERNATION LAND CONCERNATION					+2	[+15]
A330-300 (Interim)	- MATE	5			+1		
A350-900	(A)	23					[-2]
B777-200ER (Interim)	E MATE.	5	-1	-1	-1		[-2]
B777-300ER	2	17					
B787-8	Sometime of the second	6					[-2]
B787-9	A MATERIAL STATE OF THE STATE O	3				+1	[+4]
Total (Unit: Aircraft)		79	78	77	77	80	[93]



18

Sapporo

Tokyo

Sydney

Beijing



Oslo.

Stockholm *

Istanbul

THAI is currently serving 63 destinations across the world.

International Routes SUMMER 2025* SUMMER 24** Countries **Destinations** 53 Flight Frequency / Week 590 359,914 (INTL+DOM) 392,376 (INTL+DOM) Seats / Week

> *Effective: MARCH 30, 2025 - OCTOBER 25, 2025 ** Effective: MARCH 31, 2024 - OCTOBER 26, 2024

(Ref. TPI Summer 2025 Issue no.1 updated SSM S25 RB-A05, TPI Summer 2025 Issue no.1 updated SSM S24 RB-A11 and TPI Summer 2025 Issue no.1 updated SSM S24 RB-A54)

Schematic scale only. As of May 2025. Destinations are subject to change without prior notice.







2 Situation of THAILAND

Opportunity Day 1Q-2025 3 Operating Highlights & Financial Results

Progress on Rehabilitation Plan

5 Activities

6 Q & A

Current Status on Plan Completion Criteria



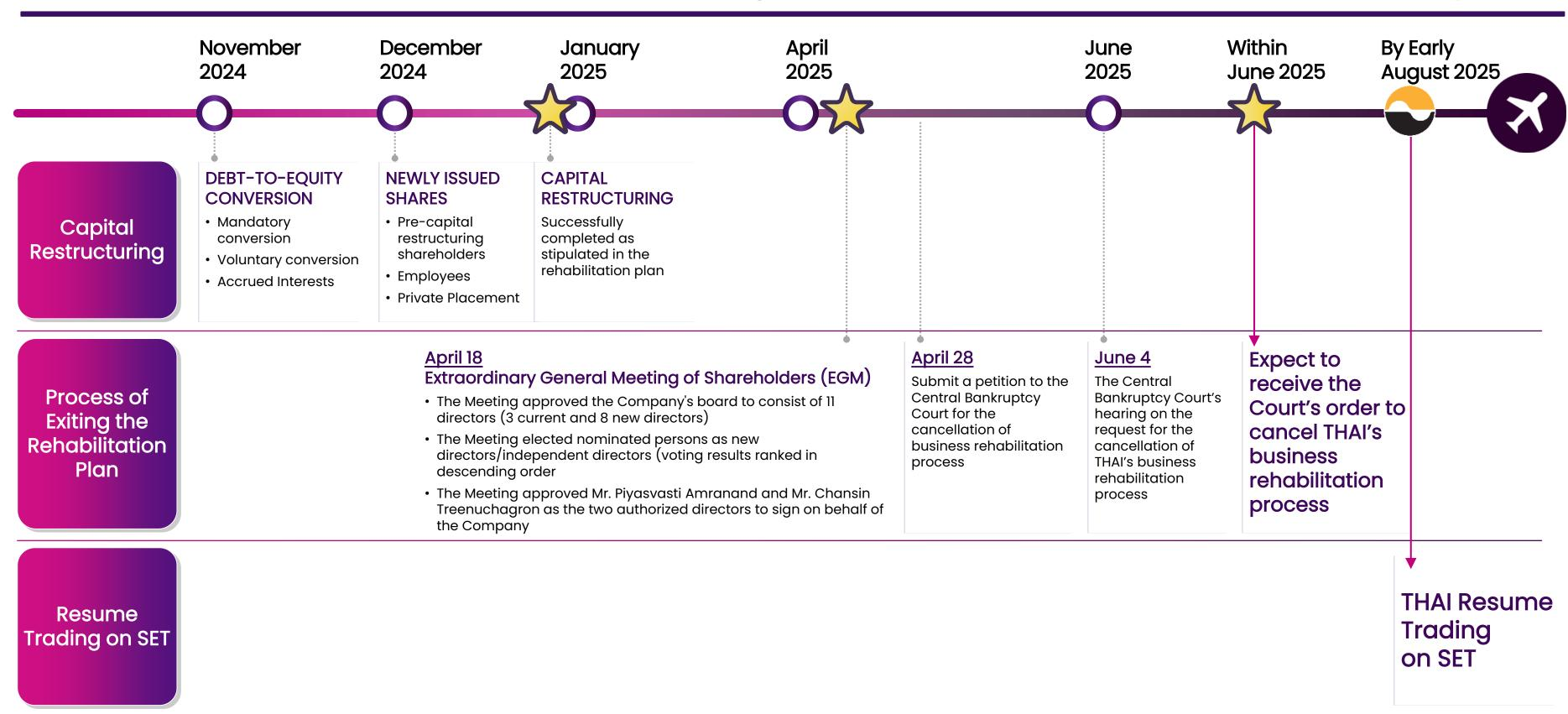
#	Plan Completion Criteria	Status
1.	Register the capital increase for restructuring	✓ Completed
2.	Implement the Plan without any default	✓ THAI is on track. No event of default, including debt repayment, is triggered.
3.	Financial stability	
	 EBITDA – Aircraft lease payment not less than THB 20,000 million and 	 ✓ Based on the latest 12 months, from Apr 2024 to Mar 2025, EBITDA – Aircraft lease payment = THB 40,308 million, according to the THAI's separate financial statement
	Shareholder's equity turns positive	✓ Shareholder's equity as of 31 Mar 2025, according to THAI's separate financial statement, is THB 55,221 million
4.	Appoint new directors (after capital restructuring)	✓ THAI has successfully held the Extraordinary General Meeting of Shareholders No. 1/2025, which is the meeting of shareholders held as stipulated in the Business Rehabilitation Plan on 18 April 2025.



- 28 April 2025 : Submission of a petition to the Central Bankruptcy Court for the cancellation of the business rehabilitation process.
- 4 June 2025 : The Central Bankruptcy Court's hearing on the request for the cancellation of the business rehabilitation process.

Rehabilitation Plan and Resume Trading Timeline







The timeframe for the foregoing processes and procedures is subject to THAI's process undertakings to complete the successful implementation of the rehabilitation plan, the review and approval of SEC, SET, the Central Bankruptcy Court, and other relevant regulatory bodies.





2 Situation of THAILAND

Opportunity Day 1Q-2025

3 Operating Highlights & Financial Results

4 Progress on Rehabilitation Plan

5 Activities

6 Q & A













THAI Celebrates 65th Anniversary with "Rak Khun Tao Fah 2025"

THAI is hosting its annual "Rak Khun Tao Fah 2025" event from April 24-27 at Siam Paragon's Fashion Hall, celebrating 65 years of service.

The event offers special ticket prices on all routes, bonus miles for Royal Orchid Plus members, discounted tour packages, VR experiences of new aircraft cabins, and special merchandise.

The celebration reinforces
THAI's commitment to service excellence
under the concept "Always THAI."



THE NEW WORLDS OF TOMORROW























THAI and Bangkok Airways Unite for EEC Aircraft Maintenance Hub





THAI and Bangkok Airways have signed an MOU to explore developing an aircraft maintenance center at U-Tapao Airport in the Eastern Economic Corridor (EEC). This strategic partnership aims to establish Thailand as a regional aviation hub, boost domestic expertise, and enhance competitiveness in the Asia-Pacific aviation sector while supporting the government's aviation development strategy.









THAI Welcomes Turkish Airlines for Joint Venture Discussions



THAI President Chai Eamsiri and executives hosted Turkish Airlines officials to discuss progress on their Joint Venture partnership. The collaboration focuses on expanding sales opportunities and connecting flight networks between Bangkok and Turkey, with shared revenue calculations to strengthen both hubs. Both airlines aim to finalize the agreement by June 2025 and implement the Joint Venture by Winter 2025 or April 2026 at the latest, enhancing the sustainability of aviation networks between the two countries.







THAI and Norwegian Airlines Explore Strategic Partnership



Thai Airways executives, led by DD and DN management, welcomed Norwegian Airlines CEO Geir Karlsen and his team for discussions on potential business collaboration. The meeting focused on strengthening airline partnerships and expanding cooperation in the aviation industry, particularly on high-demand routes between Asia and Europe. This marks a key step toward a sustainable business relationship.







THAI Pioneers Electronic Bank Guarantees Through Blockchain Technology



THAI has partnered with BCI (Thailand) to implement electronic Letter of Guarantee (eLG) on blockchain technology, becoming the first in Thailand's aviation industry to adopt this innovation. The collaboration transforms paper-based processes into digital workflows, increasing operational efficiency by reducing transaction times and enhancing security and transparency. This digital transformation aligns with THAI's core values of integrity and transparency while improving business agility, strengthening partner relationships, and supporting Thailand's goal to become a regional aviation hub.







2025 PAX International Readership Awards winners

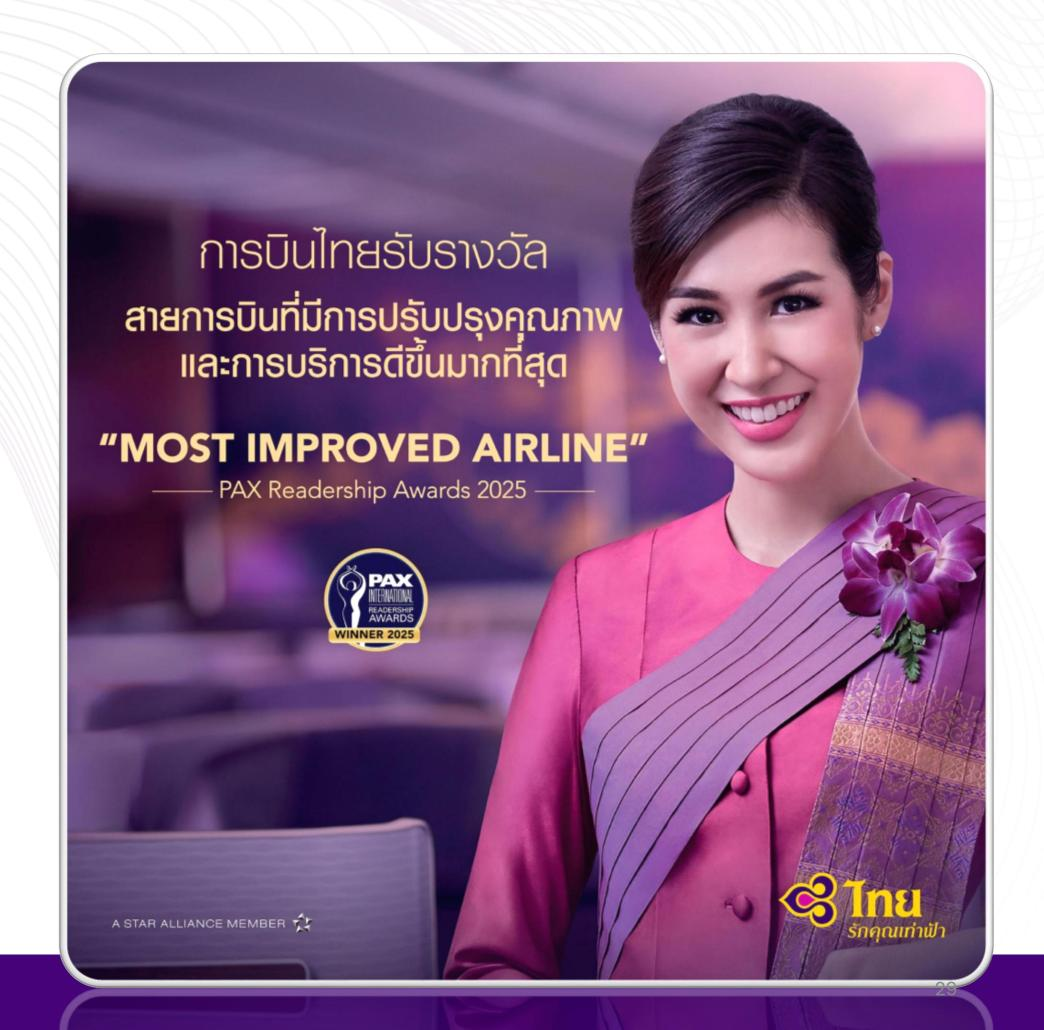


We're proud to be named "Most Improved Airline" at the 2025 PAX International Readership Awards.

This achievement is a reflection of your trust and support — our valued passengers.

Thank you for choosing Thai Airways.

Your encouragement inspires us to keep continue reaching new heights.









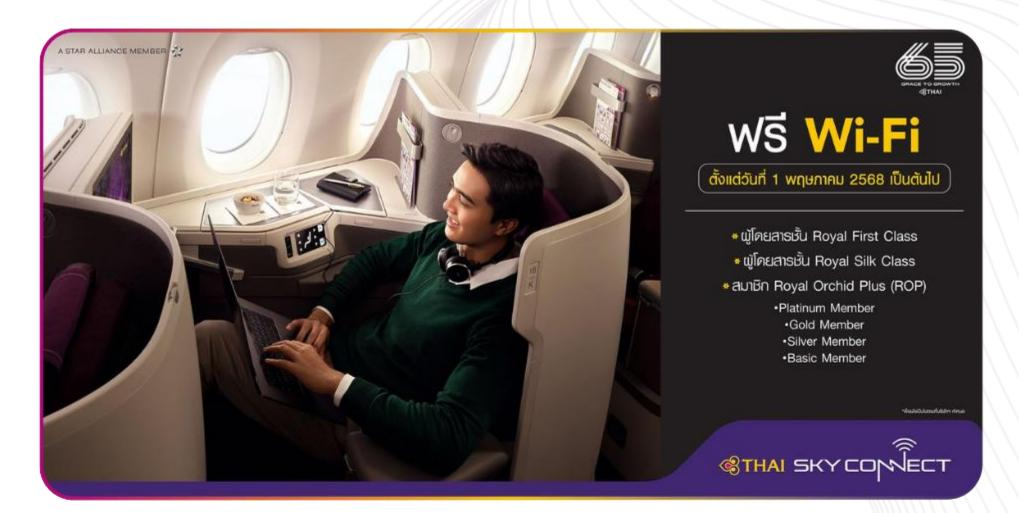




THAI Wins "Best Brand for a Better Tomorrow" at The 1st BT Awards

THAI received the 'Best Brand for a Better Tomorrow' award at the 1st BT Awards, recognizing the airline's commitment to sustainable business practices. The ceremony was held at True Digital Park's Grand Hall under the theme 'Inspiring Tech, Empowering Life,' honoring organizations that drive sustainable innovation











THAI SKY CONNECT

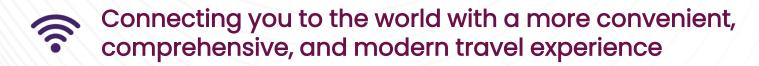
Starting May 1, 2025, THAI offers free Wi-Fi for:

- Royal First Class passengers
- Royal Silk Class passengers
- All Royal Orchid Plus members

Compatible Devices: Laptops, tablets, and smartphones

Available Aircraft:

- ❖ Boeing 777-300ER
- ❖ Boeing 787-8/787-9
- ❖ Airbus A350-900
- ❖ Airbus A330-300







Experience smoother journeys with the new THAI Mobile App

Now available on Huawei AppGallery, with enhanced features and greater convenience.

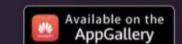


Smarter Travel Starts Here

DOWNLOAD NOW









Book & fly anytime, anywhere



Manage your Royal Orchid Plus miles faster than ever

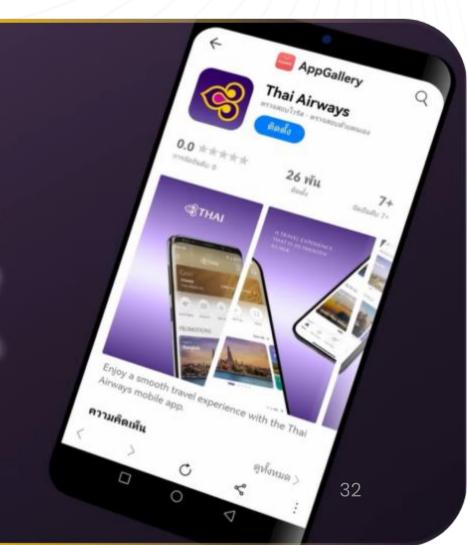



Stay updated with real-time trip notifications



Enjoy secure & seamless access with biometric login

Enjoy a smooth travel experience with THAI Mobile application









2 Situation of THAILAND

Opportunity Day 1Q-2025 3 Operating Highlights & Financial Results


4 Progress on Rehabilitation Plan

5 Activities

6 Q&A









FLY FOR THE PRIDE NEW PRIDE ส่งอบฟ้าใหม่แห่งความภูมิใจ

For queries, please contact us at





Call +66 (0)2-545-2424