

DISCLAIMER

- The information contained herein is intended to represent the Company's operating and financial position at a given point in time and may also contain forward looking information which only reflects expectations based on the prevailing geo-political, economic and non-controllable factors. Such information has been obtained from sources believed to be most reliable and the means in analyzing and preparation of such information for disclosure are based on approved practices and principles in the investment industry. The views are based on assumptions subject to various risks and uncertainties and no assurance is made as to whether such future events will occur, that projections will be achieved, or that the assumptions here-in are correct. Consequently, no assurance is made as to the accuracy or completeness of information presented in this document.
- This document should not be construed as an investment guide or as an offer or solicitation of an offer to buy or sell equity shares or other securities issued by the Company.



2Q Y2023

World Aviation

Situation of THAILAND

Activities

Progress on Rehabilitation Plan

Q & A





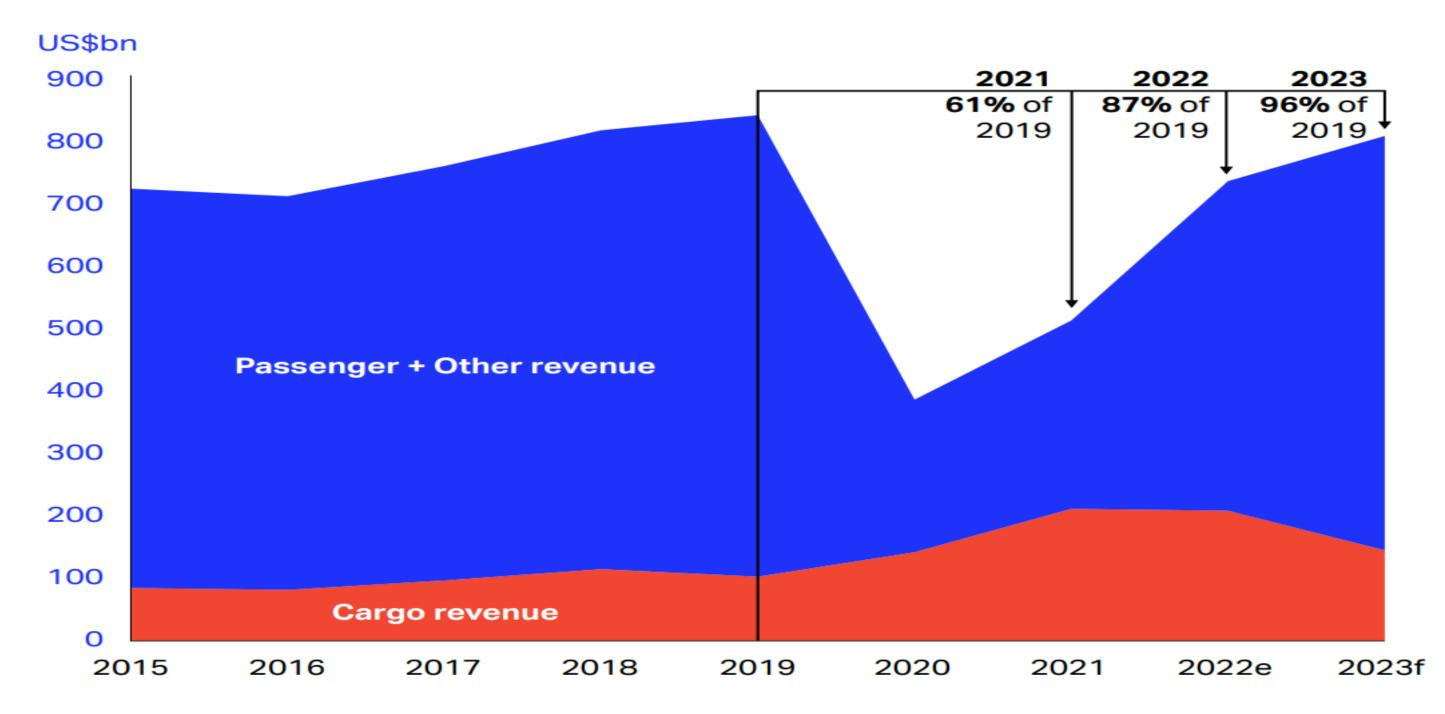


Operating Highlights & Financial Results

2Q Y2023

Airline Industry : IATA

Global airline revenue



• Total airline revenue is expected to recover to around 96% of the pre-Covid level in 2023

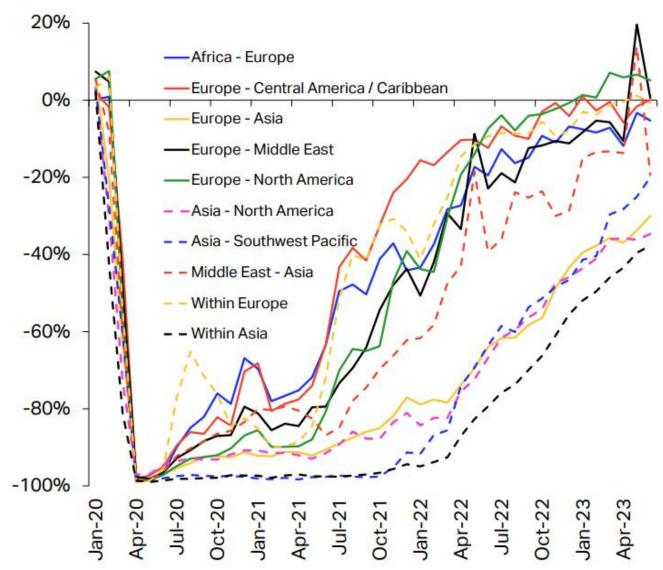
Source: IATA Sustainability and Economics

Opportunity Day



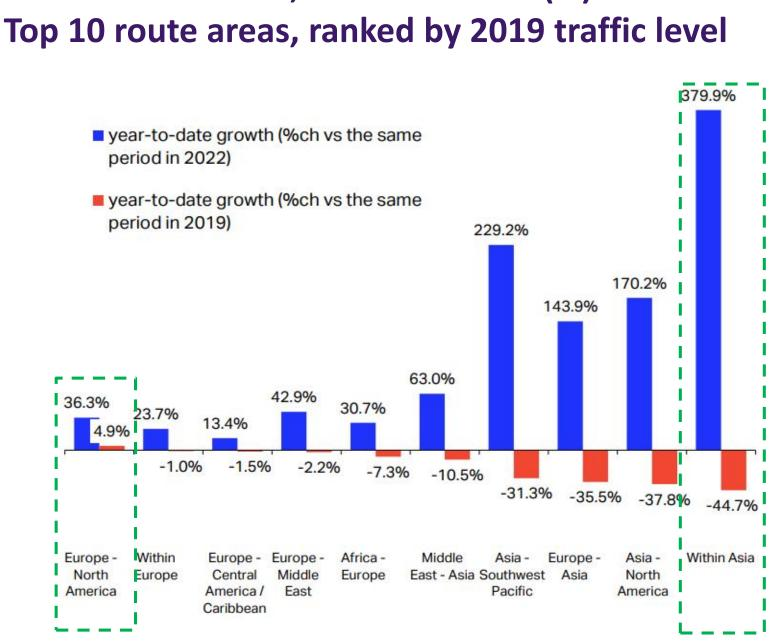
Airline Industry : IATA

International RPKs, YoY% change versus 2019 – Top 10 route areas in 2019



- Recovery among the route areas, experiencing remarkable growth with rising sign
- Tremendous growth in Asia Pacific is rapidly closing the gap with the rest of the world as airlines resume normal operations.

Source: IATA Sustainability and Economics, IATA Monthly Statistics **Opportunity Day**



- compared to H1 2022.



International RPKs, YTD June 2023 (%)

Europe and North America took the lead in recovery among the route areas, experiencing a 4.9% growth over H1 2019 and a remarkable 36.3% increase in RPKs

Passenger traffic within Asia Pacific achieved significant growth over the first half of 2023, with a 379.9% increase over the period.

World Aviation

Situation of THAILAND

Activities

Progress on Rehabilitation Plan

Q & A







Operating Highlights & Financial Results

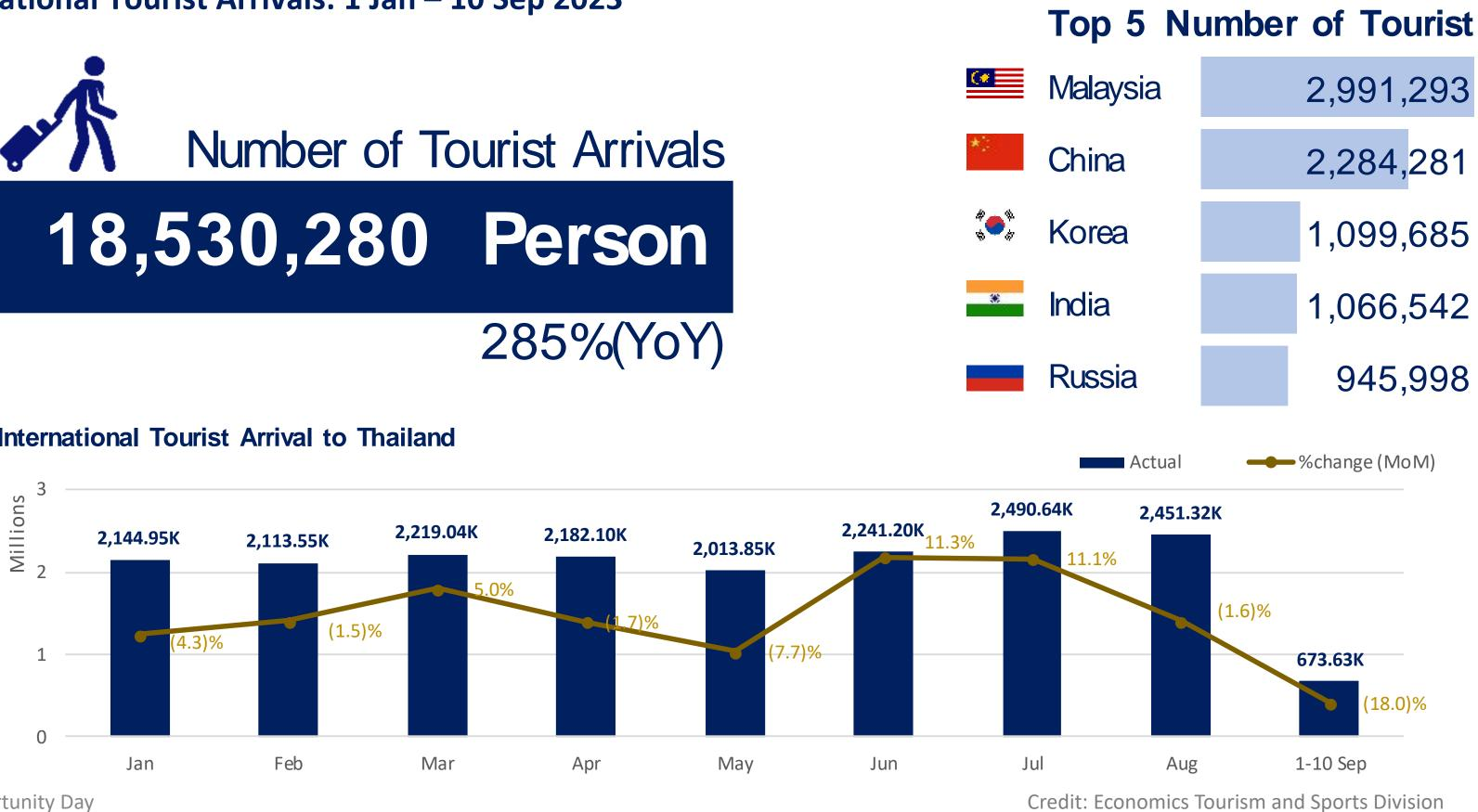
2Q Y2023

Situation of THAILAND

International Tourist Arrivals: 1 Jan – 10 Sep 2023^P



International Tourist Arrival to Thailand



Opportunity Day



World Aviation Situation of THAILAND >> Operating Highlights & Financial Results Progress on Rehabilitation Plan Activities Q & A

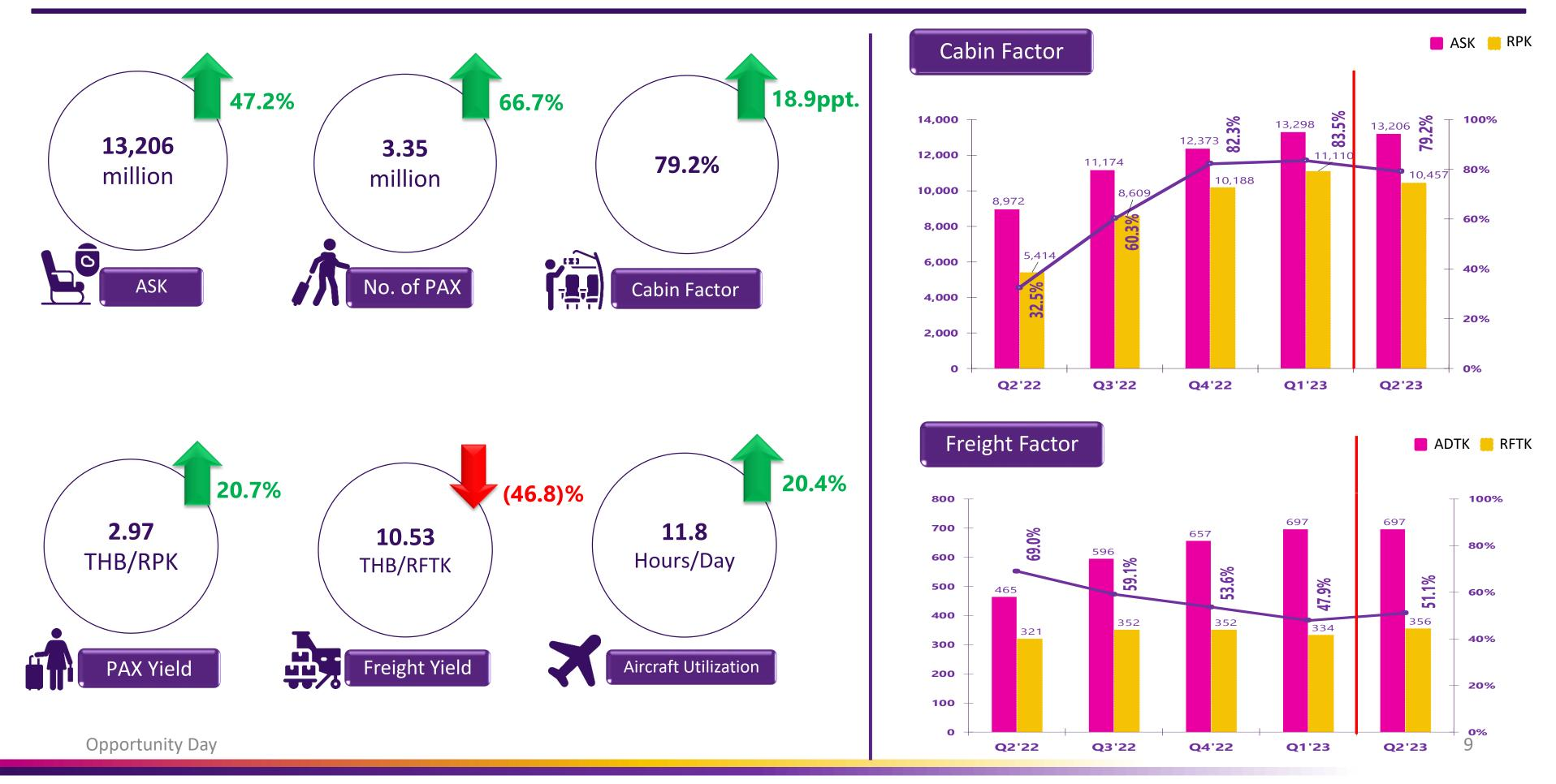






2Q Y2023

2Q 2023 : Key operating statistics



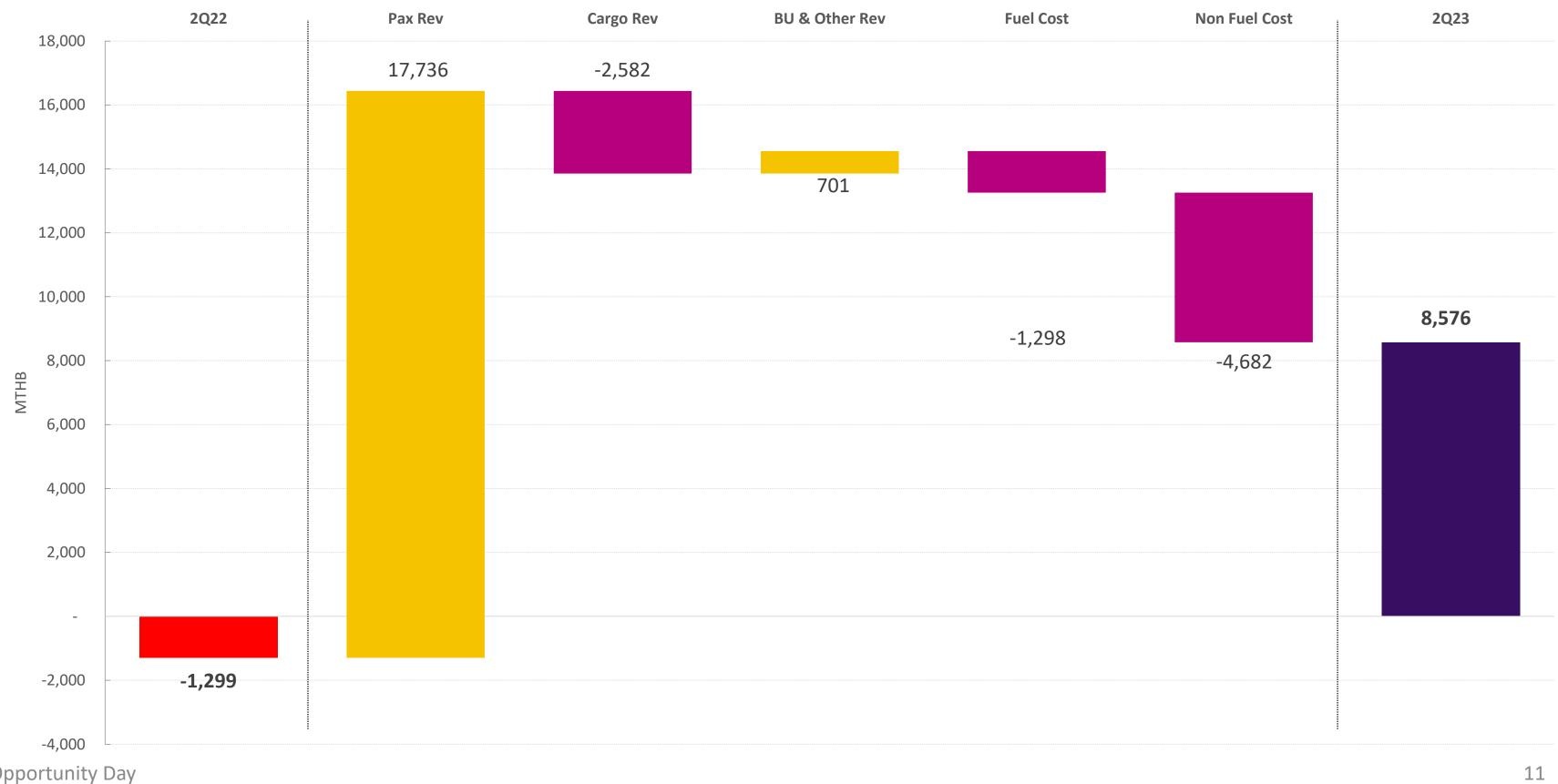


THAI				Tł	THAI and its subsidiaries				
	2Q23	2Q22	%			2Q23	2Q22	%	
Total Revenue Exclude one-time items	34,954 МТНВ	19,736 MTHB	Increase +77%	.		37,381 MTHB	21,526 MTHB	Increase +74%	.
Operating Profit Exclude one-time items	8,699 MTHB	(29) MTHB	Increase +30,097%	.		8,576 MTHB	(1,299) MTHB	Increase +760%	
EBITDA After Aircraft Lease Payment	8,198 MTHB	2,839 MTHB	Increase +189%			9,307 MTHB	2,062 MTHB	Increase +351%	.
Net Cash flow	50,323 МТНВ	13,096 MTHB	Increase +284%			51,153 MTHB	13,474 MTHB	Increase +280%	
Net Profit	2,030 MTHB (Inclu	(2,795) MTHB de gain from debt restructur	Increase +173%			2,273 MTHB	(3,213) MTHB	Increase +171%	
Shareholders' Equity	(49,595) MTHB	(63,493) МТНВ				(56,253) MTHB	(71,025) MTHB		



2Q2023 : Operating profit movement

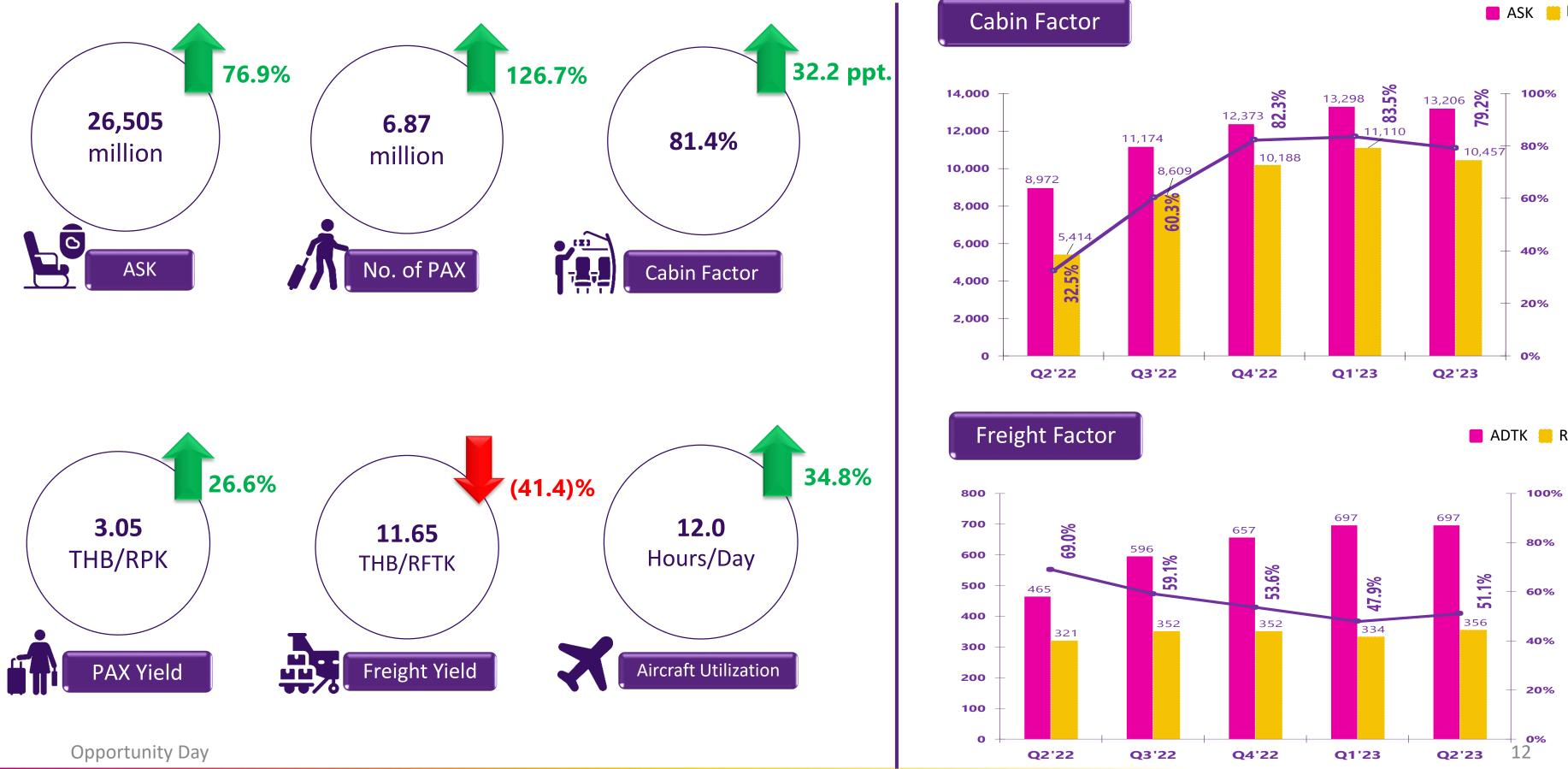
Consolidated



Opportunity Day



1H2023 : Key operating statistics





ASK 📒 RPK

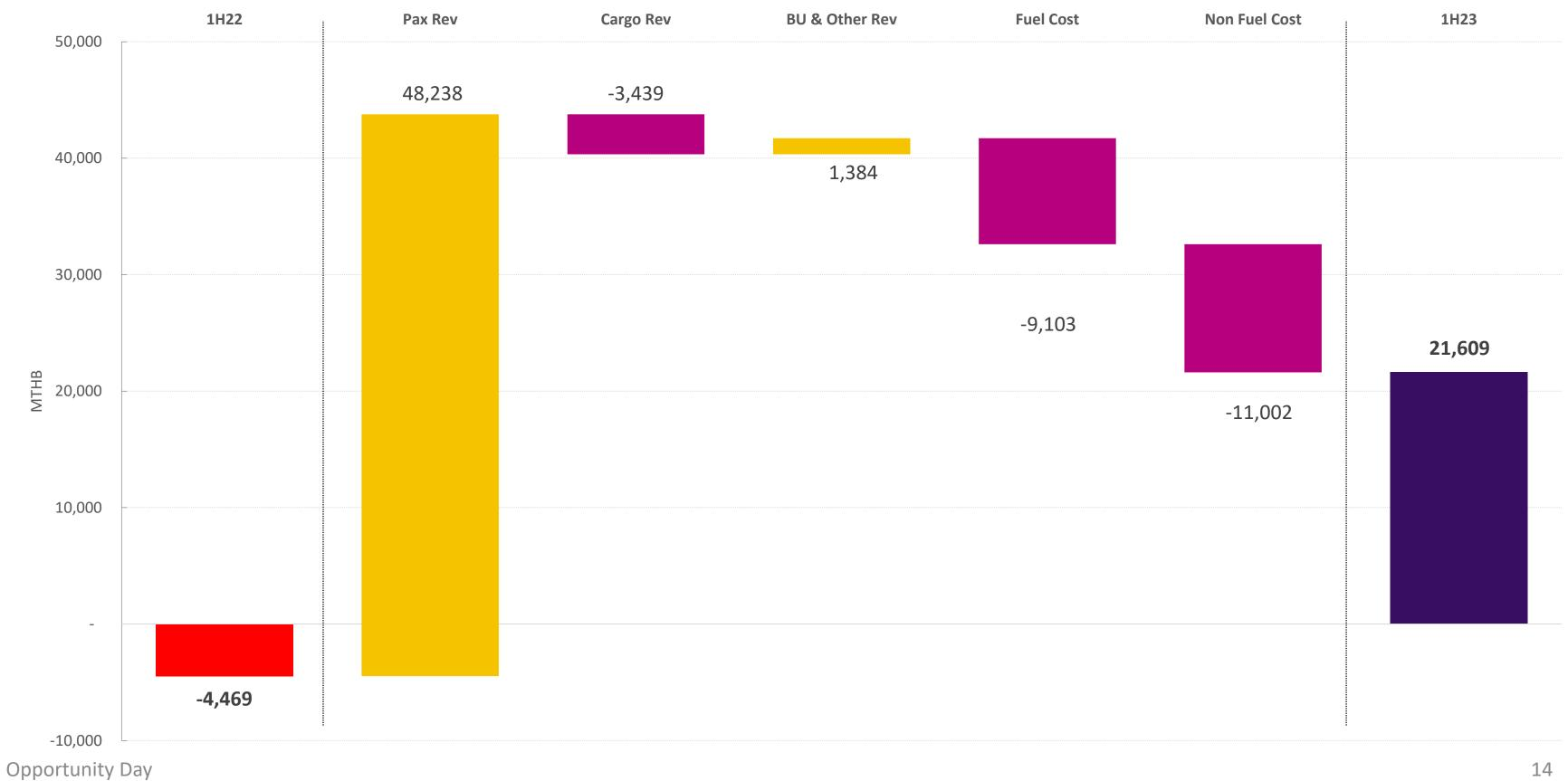
📕 ADTK 📒 RFTK

THAI				•	THAI and its subsidiaries				
	1H23	1H22	%			1H23	1H22	%	
Total Revenue Exclude one-time items	73,907 MTHB	29,937 MTHB	Increase +147%			78,889 MTHB	32,706 MTHB	Increase +141%	
Operating Profit Exclude one-time items	21,276 МТНВ	(2,289) MTHB	Increase +1,029%			21,609 MTHB	(4,469) MTHB	Increase +584%	
EBITDA After Aircraft Lease Payment	21,613 МТНВ	2,505 MTHB	Increase +763%			23,361 MTHB	684 MTHB	Increase +3,315%	
Net Cash flow	50,323 МТНВ	13,096 MTHB	Increase +284%			51,153 MTHB	13,474 MTHB	Increase +280%	
Net Profit	13,909 MTHB	(4,450) MTHB de gain from debt restructur	Increase +415%	· # •		14,795 МТНВ	(6,457) МТНВ	Increase +329%	
Shareholders' Equity	(49,595) МТНВ	(63,493) МТНВ				(56,253) МТНВ	(71,025) MTHB		



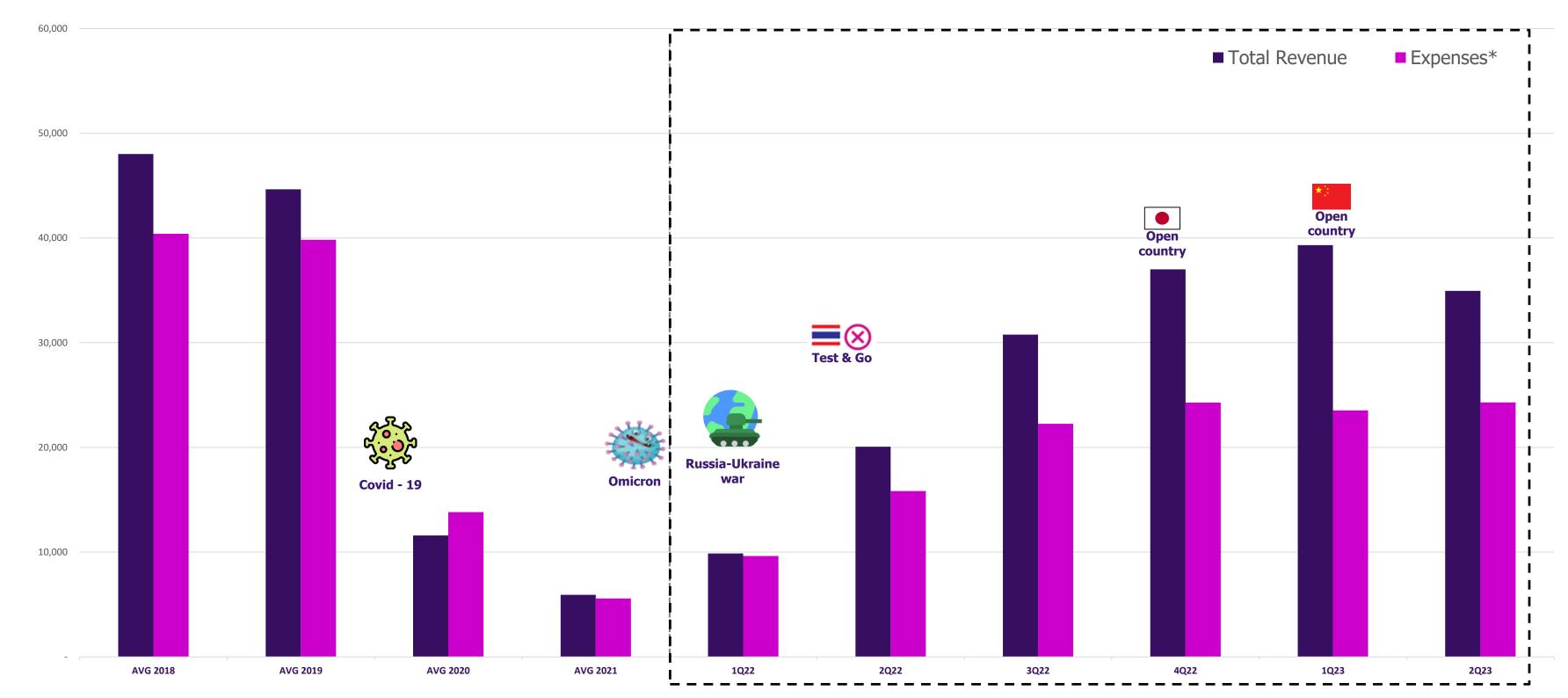
1H2023 : Operating profit movement

Consolidated





EBITDA after deducting cash payments for aircraft lease liabilities



* Expenses exclude Depreciation, Operating Lease (OL), Pay-by-the-Hour (PBH), Impairment and Foreign exchange.

** Include Operating lease (OL), Financial lease (FL) and Pay-by-the-Hour (PBH)

Opportunity Day

MTHB







THAI Airways Operating Fleet Plan

Fleet 2023 (Unit: Aircraft)	1Q23	2Q23
A350-900	12	+2
B777-300ER	17	
B787-8	6	
B787-9	2	
A320-200	20	
A330-300 (Interim)	3	
B777-200ER (Interim)	5	





New Aircraft in Fleet : 2 A350-900



Opportunity Day





*Surat Thani will operate ur

A STAR ALLIANCE MEMBE



THAI & THAI SMILE'S ROUTE NETWORK

Stockholm •	
Copenhagen	
landan (T. 11)	
London • Frankfurt	
Paris - Zurich Munich	
Fails -	
	Islamabad •
	Lahore
	New Delhi Kathmandu
	Karachi Ahmedabad Kolkatat Dhaka
	Jequan
	Mumbai Hyderabad Yangon
	Chennai
	Bengaluru* BANGKOK
Chiang Rai	Penang
Chiang Mai	Kuala Lumpur Singap
▶ Udon Thani	
Khon Kaen	THAI AIRWAYS INTERNATIONAL Ja
• Ubon Ratchathani	
	THAI SMILE AIRWAYS
	THAT SWILLE AIRWATS
Surat Thani	
Phuket Krabi	
Hat Yai Narathiwat	
Hat Yai Narathiwat	*Schematic scale only. As of July 2023.
til 30 September 2023	*Schematic scale only. As of July 2023. Destinations are subject to change without prior notice. For the latest information, please refer to
*	thaiairways.com



International Routes	SUMMER 2023	SUMMER 2022		
Countries	23	23		
Destinations	48	40		
Flight Frequency / Week	458	353		
Seats / Week (THAI ONLY)	232,828	160,890		

(Ref. TPI Summer Issue No.1 updated SSM S23 RB-A47 and TPI Summer Issue No.1 updated SSM S22 RB-A69)



World Aviation Situation of THAILAND Activities

Progress on Rehabilitation Plan

Q & A







Operating Highlights & Financial Results

2Q Y2023

Promotion

"SUPER SAVING DEALS" JAPAN AND KOREA



One-way : THB 9,550 Return trip : THB 18,930 Ticketing date: Now - 31 August 2023 Traveling date: Now - 30 September 2023



Return trip : THB 17,530 **Ticketing date: Now - 31 August 2023 Traveling date: Now - 30 September 2023**



One-way : THB 9,100 Return trip : THB 17,630 Ticketing date: Now - 31 August 2023 Traveling date: Now - 31 October 2023

Opportunity Day



BOOK: NOW – 31 AUGUST 2023

NARITA, OSAKA, SAPPORO, SEOUL TRAVEL: NOW – 30 SEPTEMBER 2023 FUKUOKA TRAVEL: NOW – 31 OCTOBER 2023



One-way : THB 9,100 Return trip : THB 18,150 Ticketing date: Now - 31 August 2023 Traveling date: Now - 30 September 2023

Terms & Conditions apply.

THAI Resumes Bangkok-Sapporo

Luc.

A STAR ALLIANCE MEMBER

Resume Flight to Sapporo

28 October 2023

will resume the Bangkok-Sapporo roundtrip flight operations, utilizing Boeing 787-9, to five times a week during the summer flight schedule from 2 August - 28 October 2023 in response to the growing travel demand in Japanese destinations. Flight details below : 1.) TG670 Bangkok-Sapporo on Monday, Wednesday, Friday, Saturday and Sunday departing from Bangkok at 23.45 hours and arriving in Sapporo at 08.30 hours of the next day (local time) 2.) TG671 Sapporo-Bangkok on Monday, Tuesday, Thursday,

Saturday and Sunday departing from Sapporo at 10.00 hours (local time) and arriving in Bangkok at 15.00 hours





THAI Resumes Bangkok-Sapporo Roundtrip Flight from 2 August -

Thai Airways International Public Company Limited (THAI)

THAI Operates Flights to Vientiane and Phnom Penh with Airbus A320







DOUBLE DAILY FLIGHTS OPERATED BY THAI A320*

BANGKOK - PHNOM PENH - BANGKOK





thaiairways.com

thaiairways.cor55

World Aviation Situation of THAILAND Activities **Progress on Rehabilitation Plan** Q & A



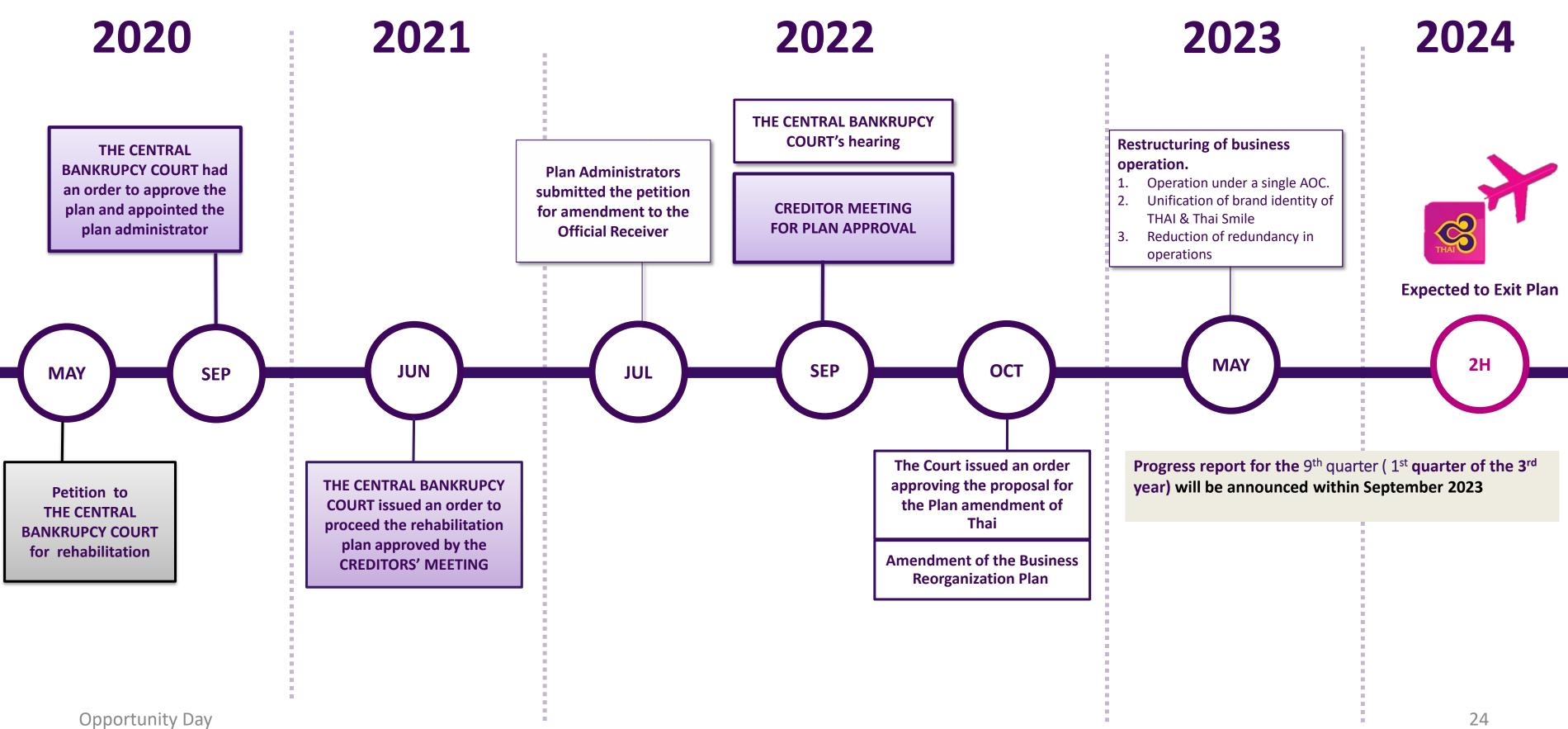




Operating Highlights & Financial Results

2Q Y2023

Rehabilitation Timeline





World Aviation Situation of THAILAND Activities **Progress on Rehabilitation Plan** Q & A







Operating Highlights & Financial Results

2Q Y2023









2Q Y2023



